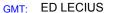


MONTHLY MEMBERSHIP PROGRESS REPORT

District 42

Results as of: 2/28/2014

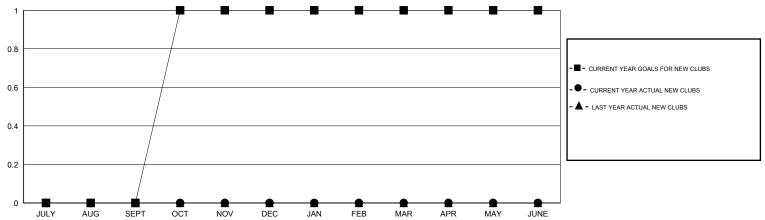


LOCATION RHODE ISLAND

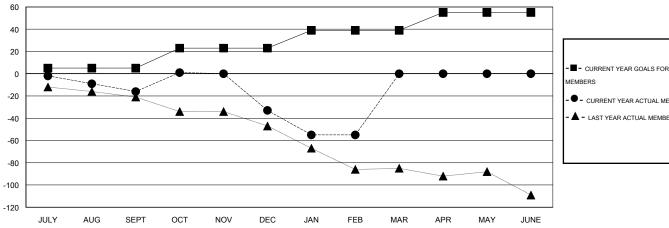
 $\mathsf{GMT}\;\mathsf{CA}\;1$

Clubs					Members				
RESULTS FOR 2013-2014					RESULTS FOR 2013-2014				
QUARTER	NEW CLUB GOAL	ACTUAL NEW CLUBS	ACTUAL DROPPED CLUBS	ACTUAL NET GAIN/ LOSS	QUARTER	NEW MEMBER GOAL	ACTUAL TOTAL MEMBERS ADDED	ACTUAL DROPPED MEMBERS	ACTUAL NET GAIN/ LOSS
JULY/AUG/SEPT	0	0	0	0	JULY/AUG/SEPT	5	9	25	-16
OCT/NOV/DEC	1	0	1	-1	OCT/NOV/DEC	18	43	60	-17
JAN/FEB/MAR	0	0	0	0	JAN/FEB/MAR	16	9	31	-22
APR/MAY/JUNE	0	0	0	0	APR/MAY/JUNE	16	0	0	0

GOALS AND ACTUAL NEW CLUBS CUMULATIVE







DROPPED CLUBS: 1	
DROPPED MEMBERS	
DECEASED	8
CLUB CANCELLED	37
OTHER	71
TOTAL	116

18 CLUBS OF 32 ADDED 1 OR MORE	GENDER DISTRIBUTION				
NEW MEMBERS	MALE FEMALE	957 (78.25%) 266 (21.75%)			
CLICK HERE FOR HEALTH ASSESSMENT DATA	FAMILY UNIT MEMBERS		140		

HEAD OF HOUSEHOLD

NON-HEAD OF HOUSEHOLD

66 74